

# Experience the Scandinavian passion

IMG is located in Sykkylven, Norway – famous for its steep mountains and deep fjords as well as the production and development centre for Scandinavian comfort recliners.

IMG's core commitment is on comfort, quality and innovative design. With generations of experience we create furniture based on the Scandinavian approach to relaxation. IMG's inspiration comes from you and what you require for ultimate relaxation. It is this foundation and focus that assures each piece of our furniture is carefully crafted to meet your needs and expectations.

Our entire range is designed, engineered and tested by our Norwegian product development team and produced in our own specialised and vertically integrated manufacturing facilities in Vietnam and Thailand.

Every element of our design has been researched and engineered with a focus on both functionality and comfort all backed by a 10-year warranty. So be rest assured that you have invested in state-of-the-art Scandinavian inspired furniture that lasts.

Please visit one of our retailers and discover the true comfort and body correct support created by IMG.

## COMFORT NORWAY



A reflective gaze, a moment of pause to appreciate and respect nature and all her elements.

That is the Scandinavian way, to be in harmony with your surroundings, to coexist responsibly with the environment and acknowledge the place and part you play in this world.

> At IMG, we strive to make the world a better place, one comfortable body at a time.

Nordic Recliners	8-10
Function Sofa Nordic 97	11
Sofa	12-21
Annika Sofa - Nordic 97	13
Portsea Sofa - Nordic 60	14
Portsea Sofa - Nordic 21	15

Portsea corner Sofa	16
Sorrento HB Sofa - Nordic 99	17
Ella Sofa - Nordic 99	18
Narvik Sofa - Regal	19
Living+Dining	20-21
<b>Regal</b> Recliners	26-28

Function Sofa Conrad	29
Accessories	30
Textiles / Leather / Wood	31-34
Measurements	35

# the reason why this is Ruality

#### BUILT FOR COMFORT AND QUALITY

Our vision is to create and deliver products that offer an exceptional combination of comfort, quality and unsurpassed value. The human body is the pattern for every piece of our furniture. We study the human body so we can develop and deliver furniture for daily use that balances creative design with comfort, health, ergonomics and space efficiency.

The IMG Design Centre is located in Sykkylven on the northwest coast of Norway, our products are designed from the inside out by our team of Norwegian designers and engineers. Strength, durability, stability, effortless function, beauty and lasting healthy comfort are the guiding stars for all our products.

IMG has implemented a world-class quality management system that ensures all components are routinely tested to make sure they exceed the most stringent European standards.

#### GREEN AND DURABLE FOAM

The IMG cold cure molded foam process is unique and guarantees absolute comfort, durability and a cleaner greener product. This space age material encases the interior steel frame and sinuous springs allowing for body-friendly curvatures to be covered with glove-fitted upholstery.

#### ENVIRONMENT

You should also know about our commitment to the environment, and the health of our customers as well as our employees. IMG continuously works towards being as environmentally friendly and technologically practical as possible.

Out of respect for you and the environment, the best thing that we can do is to make furniture that is long lasting. To protect our environment we regularly assess the whole life-cycle of our production with focus on the type of raw material used, production processes, waste and disposal. We work diligently towards achieving reduction in the use of substances that could be harmful for the environment and the health of our employees, partners and customers.

Creating sustainable products by using eco-friendly raw materials, reducing waste factor and energy consumption in our production processes as well as extending the useful lifetime of our products and recyclability are other focal points.

#### CRAFTSMANSHIP

Within every chair and sofa — you will discover our passion for excellence.

We start by designing all of our seating from the inside, out. Artfully combine the science of ergonomics with old-world craftsmanship and state-of-the-art technology. This technology includes our unique mechanisms, cold-cured molded foam, lamination and distinctly designed inner steel frames.

All IMG materials are selected to ensure optimum performance. Each material has been individually assessed to provide the correct style and comfort for each model. Our skilled team use specialized equipment in combination with years of experience to secure the best outcome.

We show great respect for good craftsmanship and leave our mark on every single piece of furniture – of the person who last handled it. This mark is the fingerprint of a proud producer and is also your guarantee that the furniture from IMG is built to last.



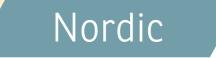


Disclaimer: Due to the handmade nature of this product, all measurements are approximate and can vary in size on any individual product up to 2 cm.

#### COLD-CURED FOAM CUSHIONING

THIS SPACE-AGE MATERIAL ENCASES THE INTERIOR STEEL FRAME AND SINUOUS SPRINGS, ALLOWING FOR BODY-FRIENDLY CURVATURES TO BE COVERED WITH GLOVE-FITTED UPHOLSTERY.

- **A** A soft polyurethane foam and fiberfill layer ensures extra softness whilst accentuating the chair's elegant design contours.
- **B** Top grain leathers in four grades and a wide variety of fabrics provide a luxurious look and long wearing performance.
- **C** Computer controlled injection molded cold cured foam ensures ergonomically correct seating posture and enhanced support throughout all areas of the chair.
- **D** Sinuous springs located throughout the back and seat area provide optimum support while cradling the body.
- **E** An adjustable knob underneath the seat controls the tension on the reclining mechanism.
- **F** A tubular steel frame along with a 2"/5.1 cm wide steel strap that spans the front provides optimum strength and stability.
- **G** Two steel plates attach the European-produced centre post swivel to both sides of the wood base for effortless movement and unsurpassed stability.
- **H** Ultra-sonic wood lamination allows for graceful chair designs with exceptional strength in conjunction with a 10-gauge steel undercarriage.
- I The patented Comfort-Glide<sup>™</sup> low-friction reclining mechanism easily and automatically adjusts in response to body weight and movement.







Ring base



Star Base

VARIOUS BASES You can choose between a star base or a ring base in a wide range of colors.



#### **3 SEAT HEIGHTS FOR THE** RING BASE

We have extended the option on Nordic and now offer three different seat heights on the ring base. Low: 4 cm lower than standard. High: 3 cm higher than standard.



2 years on leather and fabric covers

The Nordic recliner program from IMG offers unsurpassed comfort with high quality and a truly Nordic design theme. The unique design with a laminated wood yoke and construction made of steel ensure unquestionable comfort, stability and long lasting quality.

Available in 2 sizes for the Perfect Fit (Standard or Large)

#### NORDIC 99

Leather: Elite 616 Teal

Base: Ring base in 922 Grey Ash





NORDIC 70 Leather: Prime 301 Black Base: Star base in 920 Black



NORDIC 60 Leather: Prime 307 Latte Base: Ring base in 908 Dark Brown



NORDIC 60 Fabric: Habitat 701 Pumice Base: Ring base in 928 Walnut



NORDIC 21 Leather: Trend 410 Nature Base: Star base in 911 Espresso



NORDIC 83 Leather: Prime 317 Stone Base: Ring base in 920 Black



NORDIC 97 Leather: Trend 413 Chili



NORDIC 99 Leather: Prime 317 Stone

Base: Ring base in 900 Nature Beech Base: Ring base in 922 Grey Ash




Welcome to FS NORDIC 97, where absolute comfort and quality blend to perfection. Unquestionably one of the most well conceived seating groups on the market today, each piece reclines to the perfect angle. NORDIC FS97 can easily be combined with the NORDIC 97 swivel recliner.

#### FUNCTION SOFA NC97 2 SEAT/3 SEAT + NORDIC 97

Leather: Prime 317 Stone Base: Ring base in 921 Chalk Nature








DESIGNED IN NORWAY

Kiln dried solid plantation timber and structural composites are glued, screwed and corner blocked. The seat platform and in many cases the back feature No-Sag Memory Springs for superior performance, comfort and support.



#### ANNIKA 3 SEAT DUO / NORDIC 97

Leather: Trend 417 Cinder Legs/Base: 928 Walnut





PORTSEA 2 SEAT Fabric: Habitat 701 Pumice Legs: 928 Walnut



NORDIC 60 Leather: Elite 601 Limousine Base: Ring base in 900 Nature Beech



NORDIC 60 Leather: Sauvage 550 Nutmeg Base: Ring base in 928 Walnut

PORTSEA 2.5 SEAT / NORDIC 60

Fabric: Habitat 701 Pumice



PORTSEA 2.5 SEAT / NORDIC 21

Leather: Prime 311 White Legs/Base: 900 Nature Beech PORTSEA 2.5 SEAT WITH OPEN CORNER Leather: Prime 301 Black Legs: 901 Oak



#### SORRENTO 2.5 SEAT / NORDIC 99

Leather: Elite 616 Teal

Legs/Base: 928 Walnut





ELLA 3 SEAT DUO Leather: Trend 410 Nature Legs: 901 Oak



ELLA 3 SEAT DUO Leather: Trend 419 Cream Legs: 911 Espresso

#### ELLA / NORDIC 99

Leather: Prime 316 Grey



### **IMG** – We love relaxation<sup>™</sup>

REGAL CORTINA Leather: Trend 422 Brick Base: 901 Oak NARVIK 2.5 SEAT Leather: Sauvage 552 Dove Legs: 901 Oak





**ADELE TV UNIT** W: 120 D: 48 H: 45




**ADELE LARGE TV UNIT** W: 160 D: 45 H: 48



**NORA** W: 45 D: 55 H: 78.5



**ADELE END TABLE** W: 45 D: 45 H: 45



**ADELE COFFEE TABLE** W: 115 D: 65 H: 36



**ADELE CONSOLE TABLE** W: 120 D: 40 H: 73



BENN END TABLE Wood: Dark Brown or Walnut W: 45 D: 45 H: 45



**ADELE BUFFET** W: 120 D: 45 H: 75



**ADELE LARGE BUFFET** W: 160 D: 45 H: 80



BENN COFFEE TABLE Wood: Dark Brown or Walnut W: 115 D: 65 H: 36

#### ADELE RANGE Dining Table

Rect: W: 180 D: 90 H: 75 Rect: W: 160 D: 90 H: 75 Round: Dia: 120 H: 75

Comfort 20ne

• Available in American Oak only

\*Solid American Oak, tables, chairs, drawer and door fronts







**3 SIZES FOR PERFECT FIT** 



HEIGHT ADJUSTABLE OTTOMAN



#### 3 SEAT HEIGHTS FOR THE BASE

Low: 4 cm lower than standard. High: 3 cm higher than standard.



DESIGNED IN NORWAY

While staying close to our Norwegian roots the Regal collection combines elegance and functionality. Each model in the Regal collection is available in 3 chair sizes, 3 different seat heights and adjustable ottoman height. We guarantee there's a Regal matched perfectly for you.

% www.imgcomfort.c

Pure refaxation!

Surrender yourself to the ultimate in relaxation with the ability to customise your comfort.





REGAL CONRAD

Base: 911 Espresso

REGAL CORTINA Leather: Trend 420 Beige Base: 921 Chalk Nature



REGAL INFINITY Leather: Elite 615 Linen Base: 922 Grey Ash



**REGAL NOVEL** 

Leather: Trend 416 Graphite Base: 922 Grey Ash



#### ACTI-FLEX

With Acti-Flex<sup>™</sup> the head and neck support automatically engage as you recline. In addition, the head and neck support can be manually adjusted to ensure maximum comfort.



#### MULTI-FLEX

Multi-Flex models have a head and neck support that allows you to adjust both the height and the forward tilt of the headrest.







#### FUNCTION SOFA CONRAD 2 SEAT/3 SEAT

Leather: Elite 611 Ash

Wood: 922 Grey Ash

### Accessories

IMG offers a wide range of complementary products to create an even more comfortable and functional home with an integrated and seamless design.



EC060 OTTOMAN Leather: Trend 401 Tuxedo Legs: 920 Black



SMALL OTTOMAN (SPALL) Leather: Elite 616 Teal



CYLINDER OTTOMAN Leather: Trend 418 Leaf



#### LEATHER CARE KIT

Our Leather Care Kit contains:

Cleaning 250ml bottle

• Protection 250ml bottle

• Sponge, Brush, Cloth



2 years on motor and battery-parts

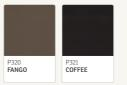
#### Leather & wood

Leather is a natural product and every hide has its own unique characteristics. Colour and grain variations are normal and can vary from hide to hide. Common surface variations include scratches, wrinkles and healed scars. Colour change will occur with time, due to use and the effect of light.

#### PRIME

PRIME is a top grain aniline-dyed and pigmented upholstery leather with a thickness between 0,9-1,1 mm. It has been slightly corrected.





#### ELITE

ELITE is a thick corrected grain leather featuring a pigmented pebbled appearance supported by a protective lacquer that assists cleaning.



#### SAUVAGE

S550 NUTMEG

OXBLOOD

SAUVAGE is a natural milled top grain, upholstery leather made from the best rawhide selection.

S553 CHARCOAL S555 S556 S557 ANTHRACITE CARAMEL CHALK

#### TREND

TREND is a premium top grain aniline-dyed upholstery leather with a rich and comfortable feel.



WOOD COLOURS

S551 TRUFFLE

DARK BROWN

S552 DOVE

A number of products with visable wood can be delivered in a wide range of colours.

900	901	908	911	920	921	922	928
NATURE BEECH	<b>ОАК</b>	DARK BROWN	ESPRESSO	BLACK	CHALK	GREY ASH	WALNUT

\* Printed colors in this catalogue may appear different from the actual cover colors.

\*\* Cover will be discontinued from time to time.

#### Leather

Linea is a premium top grain aniline-dyed upholstered leather with a rich comfortable feel supported by an extensive colour palette. The advanced upholstery protection of Linea retains the natural characteristics of quality leather. Linea has a subtle fine grain with a thickness of 0.8 - 1.0mm which is ideal for upholstery applications. Its soft waxy feel coupled with a semi-matt appearance adds to its luxurious personality.

- The Mastrotto Linea range is available on all IMG designs.
- Allow an additional 2 weeks for completion.

#### LINEA



\* Printed colors in this catalogue may appear different from the actual cover colors. \*\* Cover will be discontinued from time to time.

ML659	ML660	ML662	ML663	ML664	ML665	ML666	ML667	ML668	ML669	ML670	ML671	ML672
TORTORA	ASFALTO	FONDOTINTA	CHALCKY	PELLE	MARMO	GHIACCIO	EARTH	FROZEN	CENERE	HIGHWAY	INOX	MISTY
			13									
ML673	ML674	ML675	ML676	ML677	ML678	ML679	ML680	ML681	ML682	ML683	ML684	ML685
IRIS	OCTANE	NEW GREY	MASTICE	MALT	CONFETTO	MIEL	NEW COGNAC	MUSCAT	COFFEE	SOUR	NEW CELERY	ALOE
ML686	ML687	ML688	ML689	ML690	ML691	ML692	ML693	ML694	ML695	ML696	ML697	ML698
ABETE	SKY	PIOMBO	LAVANDA	CORVETTE	MIDNIGHT	COLVERT	ACQUAMARINA	MODERN BLU	GHOST	PRUGNA	PERSIA	ORCHID

A CONTRACTOR OF THE OWNER.

IMG offers a wide range of fabric types selected to suit many homes and lifestyles. Ultra Smart fabric is another alternative that is durable and stain resistant. Please ask your retailer for more information.

#### HABITAT

COMPOSITION: 100% POLYESTER | MARTINDALE: >30000 | PILLING: 4-5 | COLOUR FASTNESS TO LIGHT: 5

701	703	705	707	709	711	713
PUMICE	GREY	TEAL	GRAPHITE	EBONY	STEEL	ALMOND

#### SICILIA

\*ULTRA

COMPOSITION: 100% POLYESTER | MARTINDALE: >40 000 | PILLING: 4-5 | COLOUR FASTNESS TO LIGHT: 5



#### CAMPA

COMPOSITION: 49% POLYESTER, 51% ACRYLIC | MARTINDALE: 30 000 | PILLING: 5 | COLOUR FASTNESS TO LIGHT: 6



#### CAPRICE

COMPOSITION: 100% POLYESTER | MARTINDALE: >30 000 | PILLING: 4-5 | COLOUR FASTNESS TO LIGHT: 5



SMARTFABRIC COMPOSITION: 95% POLYESTER, 5% NYLON | MARTINDALE: >30 000 | PILLING: 4 | COLOUR FASTNESS TO LIGHT: 4-5 

501 STONE	502 COGNAC	504 GREY	506 AZURE	508 CHARCOAL	510 TRUFFLE	



\* **SMART**FABRIC technology combines a performance fibre with a performance finish to give our fabrics inherent durability and longevity. Spills bead, sitting on top of the fabric until they are gently blotted with **SMART**FABRIC a cloth for cleanup.

#### WARWICK

SINCE 1966 WARWICK HAVE SUPPLIED FINE FURNISHING FABRICS WHICH HAVE BEEN QUALITY TESTED TO WORLD STANDARDS FOR PERFORMANCE, DURABILITY AND SAFETY. IMG ARE PROUD TO OFFER THE ENTIRE WARWICK UPHOLSTERY RANGE FOR USE ON EACH AND EVERY DESIGN. PLAIN AND SMALL PATTERN FABRICS ARE RECOMMENDED.

\* Printed colors in this catalogue may appear different from the actual cover colors. \*\* Cover will be discontinued from time to time.

NORDIC



NORDIC 21 Standard: W: 76 D: 75 H: 99 Large: W: 81 D: 78 H: 104



NORDIC 60 Standard: W: 77 D: 76 H: 100 Large: W: 82 D: 79 H: 105



NORDIC 70 Standard: W: 77 D: 78 H: 104 Large: W: 82 D: 81 H: 107



NORDIC 83 Standard: W: 76 D: 75 H: 98/110 Large: W: 81 D: 77 H: 102/114



NORDIC 97 Standard: W: 77 D: 76 H: 100/112 Large: W: 82 D: 79 H: 104/116



NORDIC 99 Standard: W: 75 D: 77 H: 101/112 Large: W: 80 D: 79 H: 104/116





REGAL CONRAD Standard: W: 74 D: 84/90 H: 96/109 Large: W: 79 D: 87/93 H: 99/112 Extra Large: W: 84 D: 90/96 H: 102/115 Extra Large: W: 84 D: 93 H: 101



REGAL CORTINA Standard: W: 74 D: 85 H: 95 Large: W: 79 D: 89 H: 98



REGAL INFINITY Standard: W: 74 D: 81 H: 96 Large: W: 79 D: 85 H: 99 Extra Large: W: 84 D: 89 H: 102



REGAL NOVEL Standard: W: 74 D: 84/90 H: 96/109 Large: W: 79 D: 87/93 H: 99/112 Extra Large: W: 84 D: 90/96 H: 102/115





FS NORDIC 97 1s: W: 87 D: 90 H: 95/108 2s: W: 141 D: 90 H: 95/108 3s: W: 199 D: 90 H: 95/108



FS CONRAD 1s: W: 87 D: 90 H: 95/108 2s; W: 141 D: 90 H: 95/108 3s: W: 199 D: 90 H: 95/108

#### SOFA



ANNIKA 1s: W: 82 D: 92 H: 86 2.5s: W: 155 D: 92 H: 86 3.0s /3.0s Duo: W: 197 D: 92 H: 86



ELLA 2.5s: W: 185 D: 92 H: 86 3.0s /3.0s Duo: W: 227 D: 92 H: 86



PORTSEA 1.5s: W: 113 D: 93 H: 86 2s: W: 163 D: 93 H: 86 2.5s: W: 176 D: 93 H: 86 3.0s /3.0s Duo: W: 217 D: 93 H: 86 3.5s: W: 243 D: 93 H: 86 OC-2.5s: W: 240 D: 93/220 H: 86



SORRENTO 1.5s: W: 111 D: 93 H: 86 2s: W: 158 D: 93 H: 86 2.5s: W: 173 D: 93 H: 86 3.0s /3.0s Duo: W: 217 D: 93 H: 86 3.5s: W: 241 D: 93 H: 86



SORRENTO HB 2.5s: W: 173 D: 93 H: 103 3.0s Duo: W: 217 D: 93 H: 103

\* Disclaimer: Due to the handmade nature of this product, all measurements are approximate and can vary in size on any individual product up to 2 cm.



**IMG Australia Pty. Ltd.** 8 Kinwal court, Moorabbin, Victoria, Australia 3189 australia@imgcomfort.com ENQUIRES CALL : 1300 IMG NORWAY

> IMG GROUP AS Postboks 251 N-6239 SYKKYLVEN Tel.:+47 70 27 10 40

www.imgcomfort.com